

#### PAGEGADENY SCHOOL OF STORIES



# How to make a 4 Page comic



#### IT ALL STARTS WITH....

PAGegademy



#### ...A PLAN

#### WRITING + ART = COMIC STORYTELLING





## THE LENS

#### THE LENS IS HOW YOU APPROACH CRAFTING YOUR STORY





# THE LENS

FLASH FICTION





# THE LENS

FLASH FICTION A very short story



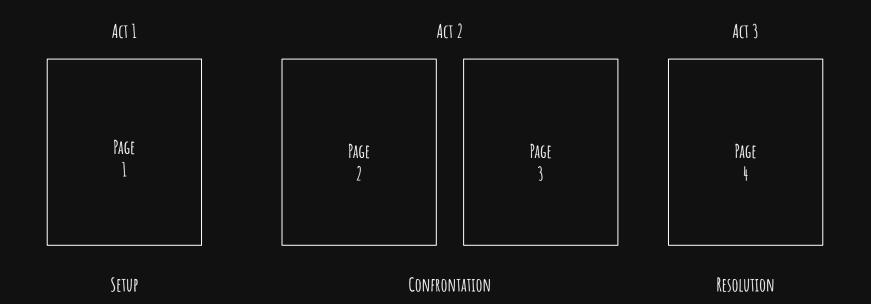
# STRUCTURE

THREE ACT STORY



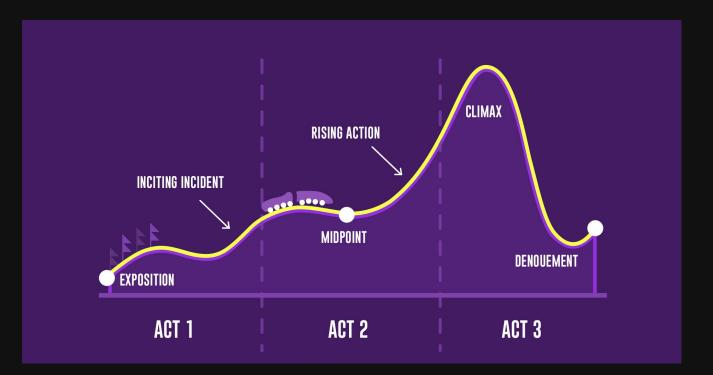


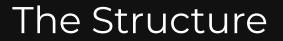




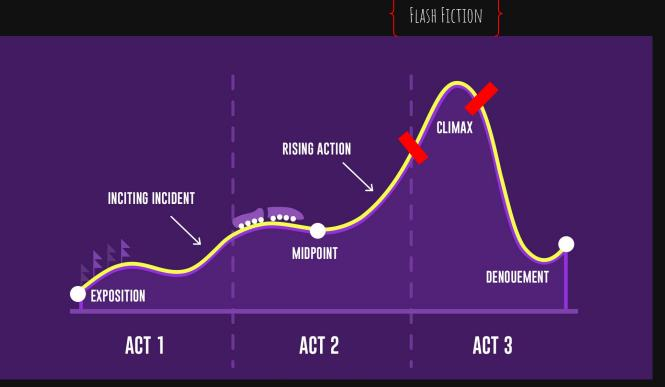














## Elements

PHILOSOPHICAL CONFLICT NEEDS - WANTS SHOW DON'T TELL





## ELEMENTS

#### PHILOSOPHICAL CONFLICT CREATED BETWEEN A CHARACTER'S WORLDVIEW OR BELIEF SYSTEM AND THE WORLD AROUND THEM.





## ELEMENTS

NEEDS - WANTS CHARACTERS HAVE WANTS - THEY WANT SOMETHING IN THEIR LIFE CHARACTERS HAVE NEEDS - WHAT THEY ACTUALLY NEED IN THEIR LIFE





#### ELEMENTS

#### Show, don't tell

"... EXPERIENCE EXPOSITORY DETAILS OF THE STORY THROUGH ACTIONS, SENSORY DETAILS, WORDS, OR THE EXPRESSION OF CHARACTERS' EMOTIONS, AS OPPOSED TO THROUGH THE AUTHOR'S OWN DESCRIPTION OF EVENTS."





Comic Script Format





PAGE/PANEL NARRATION/TEXT IN PANEL

ACTION DESCRIPTION IN PANEL





PAGE/PANEL

RHYTHM AND PACING

LESS PANELS - MORE TEXT, SLOWER READING, MORE DETAILING, SLOWER PACING, BIGGER INDIVIDUAL MOMENTS

MORE PANELS - LESS TEXT, FASTER READING, LESS DETAILING, FASTER PACING





NARRATION/TEXT IN PANEL

8 words per panel on average 72 words per page





ACTION DESCRIPTION IN PANEL

SIMPLE ACTIONS - NOT DYNAMIC (SINGLE FRAME OF FILM)





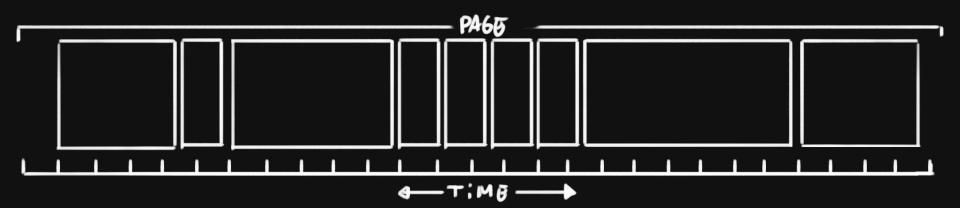
#### YOUR ARE THE DIRECTOR

JAZZ! Rhythm, tempo and blues





#### RHYTHM AND TEMPO

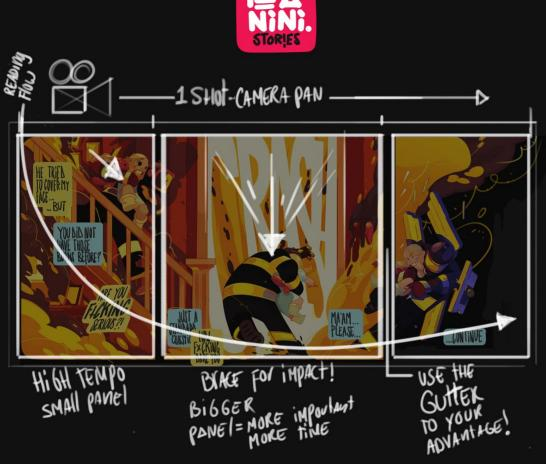






Радесарему







#### PANEL ORIENTATION MOTION FITS PANEL ORIENTATION





PAGegademy



# RULES?

#### WHERE WE'RE GOING, WE DON'T NEED RULES!





#### MAGIC IN THE GUTTER

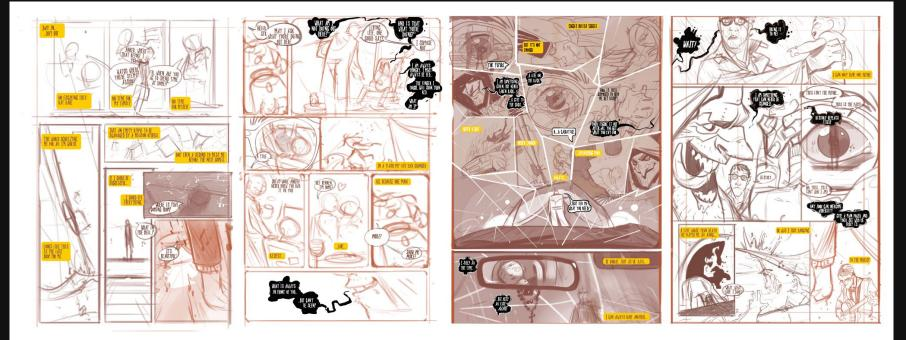
PAGAGADEMY





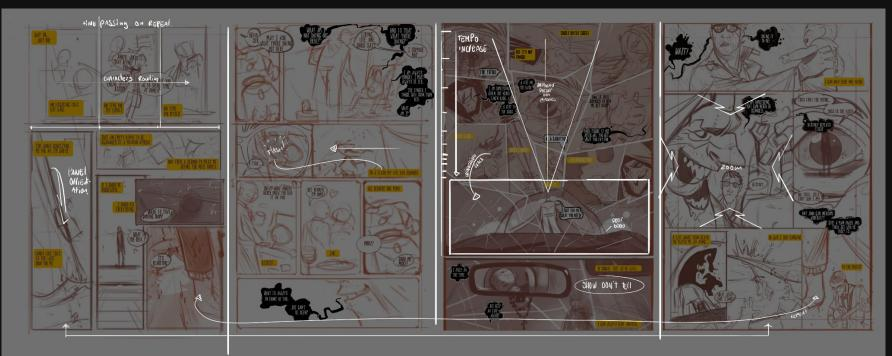
Радесарему







#### EXAMPLE



ACT | SET UP

#### ACT 2 | CONFRONTATION

#### ACT 3 | RESOLUTION

